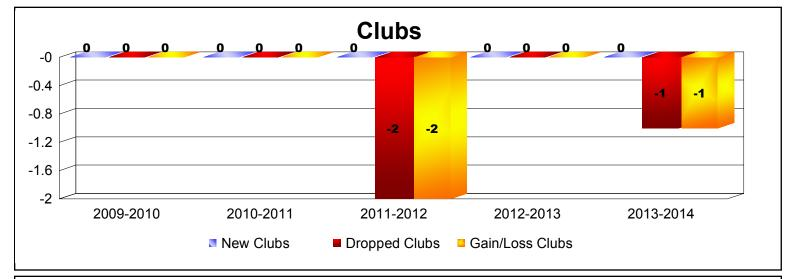
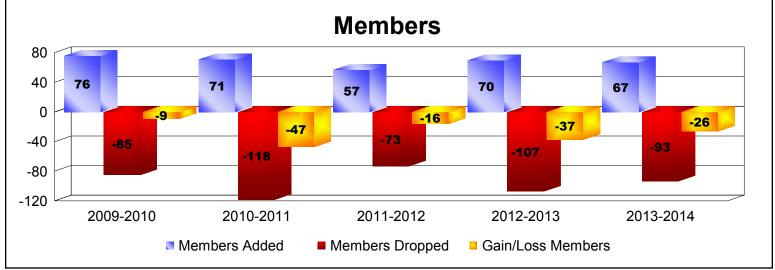
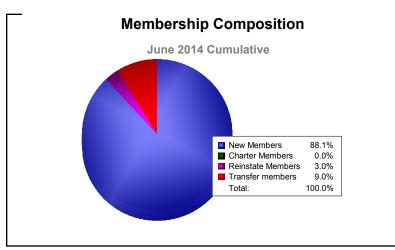
District 101 U

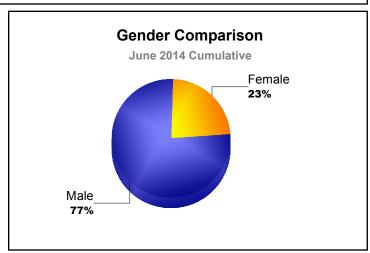
As of June 2014 Cumulative

Year	New Clubs	Dropped Clubs	Gain/ Loss Clubs	New Members	Charter Members	Reinstate Members	Transfer Members	Total Member Added	Total Members Dropped	Gain/ Loss Members
2009-2010	0	0	0	73	0	0	3	76	-85	-9
2010-2011	0	0	0	54	0	1	16	71	-118	-47
2011-2012	0	-2	-2	52	0	1	4	57	-73	-16
2012-2013	0	0	0	67	0	1	2	70	-107	-37
2013-2014	0	-1	-1	59	0	2	6	67	-93	-26
Average	0	-1	-1	61	0	1	6	68	-95	-27









MBR0065 Page 1 of 1 9/2/2014 12:32:46PM